

Martello Global Equity Fund (USD)

February 2025

A Cell of The Offshore Mutual Fund PCC Ltd Minimum Disclosure Document (MDD) and Factsheet as at 28th February

Investment Objective

The Martello Global Equity Fund ("the Fund") aims to achieve long term capital appreciation through investment in listed equities on a global basis.

The fund is primarily intended for investors with a long-term horizon of at least 5 years.

Investment Strategy

The Fund will invest in a diversified portfolio of listed equities. Assets of the Fund are typically limited to, but not confined to, those companies listed on the markets of the UK, Europe and North America.

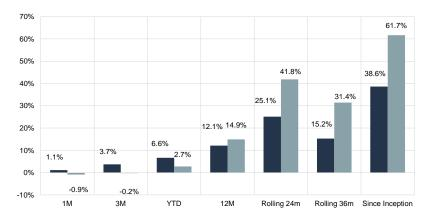
The investment advisor will apply a rigorous investment selection methodology to select securities for the Fund's investment portfolio. These criteria are designed to ensure that the Fund invests in high quality businesses with proven management competencies and strategy

It is envisaged that the investment portfolio of the Fund will be concentrated, comprising between 20 and 30 stocks. However, the portfolio will be invested with the aim of providing a

Fund Performance



Total Return Performance % (USD) - Net of Fees



■ Martello Global Equity A Class ■Morningstar Developed Markets USD Net

Key Facts

Investment Advisor	Capital International (Jersey) Limited						
Risk Profile			*				
	Low	Medum	High				
Launch Date			15/07/2020				
Fund Value		\$56,405,70					
NAV Price (Fund Inc	ception)		1.00				
NAV Price (Class A)			1.386034				
NAV Price (Class F)			1.376507				
ISIN Number (Class	A)	C	GG00BMC50C89 GG00BLDDG718				
ISIN Number (Class	F)	(
Sedol (Class A)			BMC50C8				
Sedol (Class F)			BLDDG71				
Bloomberg	(Class A)		THMGEAU GU				
	(Class F)		THMGEFU GL				

Fund Category	Global Equity
Benchmark	Morningstar Developed Markets USD Net
Minimum Investment (A & C	Class) \$10,000
F Class	On Application
Dealing	Daily
Unit Type	Accumulation
Fee Structure	
Initial Fee	0.00%
Annual Management Fees	(A Class)

Administration Fees 0.30% Investment Advisor Fee 1.00% 36 Months

Total Expense Ratio (TER) 1.56% 0.25% Transaction Charges (TC) 1.82% Total Investment Charge (TIC)

36 Month Total Expense Ratio (TER) and Transaction Charges (TC) is based on the latest available data and expressed as a percentage of the daily NAV of the Fund calculated over 36 months to 31 January 2025 and shown on an annualised basis. TER is a measure of the total costs associated with managing and operating an investment fund, excluding transaction costs which are shown separately. These costs consist primarily of management fees and include custody fees, audit fees and other operational and establishment expenses. Transaction costs are necessary costs in the management of the fund and include brokerage, taxes, and levies due on purchase and sale transactions. The TIC

Portfolio statistics	Fund	Index
P/E	22.96	23.32
P/B	3.92	3.59
Sharpe Ratio	0.96	1.10
Std Dev	10.33	11.19
Dividend Yield	1.90	1.85
Sortino Ratio	-0.18	
Information Ratio	-0.42	
Beta	0.90	
Active Share	82.08	

Source: Capital International (Jersey) Limited

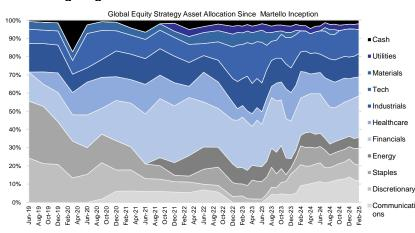


Monthly Returns Net of Fees (USD)

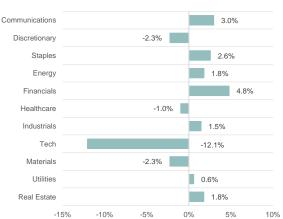
		Jan	Feb	Mar	Apr	May	Jun	Jul	Aug	Sep	Oct	Nov	Dec	Year
2025	A Class	+5.43%	+1.12%											+6.61%
2025	Benchmark	+3.66%	-0.89%											+2.74%
2024	A Class	+0.02%	+3.88%	+2.93%	-3.91%	+4.71%	+0.63%	+1.27%	+2.46%	-0.81%	-2.06%	+2.95%	-2.74%	+9.29%
2024	Benchmark	+0.93%	+4.15%	+3.24%	-3.78%	+4.41%	+1.66%	+2.14%	+2.48%	+1.83%	-2.09%	+4.64%	-2.88%	+17.55%
2023	A Class	+5.76%	-1.23%	-0.51%	+3.28%	-4.89%	+5.29%	+2.16%	-1.85%	-3.31%	-4.48%	+8.58%	+3.75%	+12.15%
2023	Benchmark	+7.21%	-2.38%	+2.52%	+1.64%	-1.20%	+6.05%	+3.46%	-2.49%	-4.35%	-3.14%	+9.36%	+5.24%	+22.92%
2022	A Class	-1.26%	-1.43%	+1.06%	-8.46%	+2.65%	-10.42%	+3.80%	-4.46%	-9.61%	+10.15%	+7.42%	-2.27%	-14.17%
2022	Benchmark	-5.59%	-2.25%	+2.52%	-8.25%	+0.01%	-8.82%	+7.97%	-4.11%	-9.43%	+7.16%	+7.03%	-4.04%	-18.31%
2021	A Class	-0.43%	+4.06%	+1.11%	+4.55%	+1.34%	+0.67%	+1.96%	+2.72%	-2.71%	+3.78%	-5.26%	+5.27%	+17.85%
2021	Benchmark	+2.93%	+1.66%	+0.63%	+5.32%	+1.11%	+1.20%	+1.13%	+2.64%	-3.21%	+4.29%	-2.39%	+4.25%	+20.98%
2020	A Class									-1.13%	-1.67%	+4.06%	+2.76%	+3.96%
2020	Benchmark									-3.93%	-2.53%	+14.17%	+3.10%	+10.22%

Source: Bloomberg LLP

Sector Weightings



Global Equity Fund Sector Relative Positioning

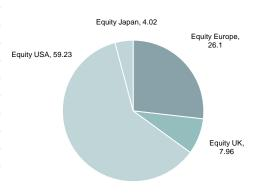


Source: Bloomberg LLP

Top 10 Holdings	Sector	%
Berkshire Hathaway Inc	Financials	5.66%
Amazon.com Inc	Consumer Discretionary	4.85%
Alphabet Inc	Communication Services	4.47%
Novo Nordisk A/S	Health Care	4.22%
Visa Inc	Financials	4.04%
Netflix Inc	Communication Services	3.70%
Coca-Cola Co/The	Consumer Staples	3.60%
Roche Holding AG	Health Care	3.60%
Vinci SA	Industrials	3.45%
Airbus SE	Industrials	3.36%

Source: Capital International (Jersey) Limited

Geographic Positioning



Source: Bloomberg LL

Fund Commentary - February 2025

After a strong start to 2025, February saw some of the shine come off the US exceptionalism story. Growing uncertainty about the impact of the US administration's policy agenda weighed on both corporate and consumer sentiment, and concerns about growth started to re-emerge. Weak US performance dragged on developed market equities, which delivered a -0.7% total return over the month (in USD).

European equities outperformed the US in February to end the month as the top performing major equity index. The MSCI Europe ex-UK Index rose 3.4% as investors increasingly factored in the likelihood of a ceasefire in Ukraine. European financials maintained their strong run and were the top performing European sector with returns on equity that continue to outstrip their US counterparts. European defence stocks also benefitted from a renewed focus on domestic production, delivering returns of 9.3%.

The fund outperformed its benchmark by 2% over the month, to increase this to +4.06% since the start of 2025. The contributors to performance included many of our European holdings, but also US stocks in sectors such as staples, insurance and energy, areas which are attracting renewed interest as market leadership broadens. Key winners included: Coca Cola (+12%), Berkshire Hathaway (+9.6%), HSBC (+11.9%) and Rolls Royce (+24.4%). Detractors during February were Alphabet (-16%), Amazon (-10%) and United Health (-12%).

The latter stock was sold in full during the period, as was Microsoft as we further reduced our US tech weighting. Profits were taken in Berkshire and HSBC as their weightings had increased substantially after a period of strong returns. Four new holdings were added to the portfolio: Stryker (medical equipment/devices), KLA (chip design/inspection) and two collectives to give exposure to Japan (iShares Japan Value ETF and JP Morgan Japanese IT). We like the appealing valuations in many of the Japanese 'value' sectors, coinciding with rising bond yields and a gradually strengthening yen.

Our weighting to the US equity market is currently c. 58%, with 40% exposure to non-US developed markets (now including Japan). It has yet to be seen if Trumps tariffs will be implemented in full, or if they will succeed in making the USA 'great again', but currently both the bond and forex markets suggest the pain could be felt more acutely by their economy and may well serve to kick-start higher investment and spending in Europe, further supporting the strong start to the year from this region.

Additional factors to be considered when investing

The Fund is invested in a concentrated portfolio which comes with the risk of more volatile returns relative to the broader market.

Investors are reminded that an investment in a currency other than their own may expose them to a foreign exchange rate risk. Exchange rates may also have an independent, favourable or unfavourable impact on the value of the Fund. The Fund will invest in global equities and securities, which may expose the portfolio to specific country risks such as macroeconomic and political risks, foreign exchange risks, tax risks, settlement risks, potential limitations on the availability of market information as well as potential constraints on liquidity and the repatriation of funds.

The Fund seeks to mitigate these risks through only investing in very large global companies listed on the world's leading stock exchanges.

Administrator

JTC Group Fund Solutions (Guernsey) Limited,
Ground Floor, Dorey Court, Admiral Park, St Peter Port, Guernsey, GY1 2HT
Block B, Century Falls, Century Boulevard, Century City, Milnerton, South Africa, 7441

Telephone: +44 (0) 1481 702 400 +27 (0) 21 529 4860 Web: www.jtcgroup.com Management Company

Guernsey International Management Company Limited

Ground Floor, Dorey Court, Admiral Park, St Peter Port, Guernsey, GY1 2HT

Telephone: +44 (0) 1481 710 607 Fax: +44 (0) 1481 734 546

Custodian

BNP Paribas Securities Services S.C.A, Guernsey Branch,

BNP Paribas House, St Julian's Avenue, St Peter Port, Guernsey GY1 1WA

Investment Advisor

Capital International (Jersey) Limited

First Floor, IFC5, Esplanade, St Helier, Jersey, JE2 3BY

Telephone: +44 1534 816 110 Email: info@martello-am.com

For professional investors and advisors only. Issued by Capital International (Jersey) Limited

This document is for information purposes only and should not be construed as an investment advertisement or investment advice in any form. This document does not constitute or imply any tax advice, which should be sought elsewhere.

The Fund should be considered a medium- to long-term investment. Prices may fall as well as rise and all investments are subject to risk, including the risk that you may lose all the money that you have invested. Past performance is no guarantee of future performance.

If it is prohibited to promote or make this Fund available in your jurisdiction (by reason of nationality, residence or otherwise) this is not directed at you. The fund is not available to US

The Martello Global Equity Fund (the "Fund") is a cell of The Offshore Mutual Fund PCC Ltd (the "Scheme") (Registration Number 51900). The Scheme is an open-ended investment company, which was registered with limited liability in Guernsey on 20 May 2010, and is authorised by the Guernsey Financial Services Commission ("GFSC") as a Class B Collective Investment Scheme. The Scheme is an umbrella company constituted as a Protected Cell Company under the Guernsey Companies Law. The provisions of the Companies Law enable a company to which it applies to create one or more cells for the purpose of segregating and protecting the assets within those cells so that, on the basis that the company complies with the conditions laid down by the Companies Law, liabilities of the company attributable to one cell can only be satisfied out of the assets of that cell and even if those assets are insufficient, recourse cannot be had to the assets of any other cell.

Guernsey International Management Company Limited is the registered Manager of the Scheme and the Fund and is approved to provide investment management services to collective investment schemes in Guernsey by the GFSC. The Manager does not provide any guarantee, either with respect to the capital or the return of this cell. Capital International (Jersey) Limited, also trading as Martello Asset Management (the "Investment Advisor") (Company Registration No: 127947), is responsible for managing the assets of the Fund. The Investment Advisor is licensed and regulated by the Jersey Financial Services Commission (Funds Services Business Licence No. 2324) and is authorised as a Financial Services Provider by the South African Financial Sector Conduct Authority (FSP No. 51164).

The Fund was approved by the Financial Sector Conduct Authority of South Africa on 30 July 2020 in terms of Section 65 of the Collective Investment Schemes Control Act, 2002 (the "Act"), Notice 2076 of 2003 as amended by notice 1502 of 2005 ("the conditions"). The Fund complies and is managed within the investment restrictions and guidelines for Foreign Collective Investment Schemes in terms of the Act. The Scheme and Fund are approved in terms of the Act. The Scheme is an affiliate member of the Association for Savings and Investment South Africa ("ASISA").

The Fund may use derivatives for efficient portfolio management purposes only, which may include currency hedging. Short-term borrowing will be allowed to the amount of 10% of the value of the Fund, only for purposes of the redemption of participating shares. Scrip lending will be allowed but may not exceed 50% of the market value of the portfolio. A schedule of fees and charges and maximum commissions is available from the Investment Advisor. The cell is valued daily at 23h00, on the business day preceding dealing day and is traded at the ruling price.

Additional information on the Fund can be obtained from the Investment Advisor (www.martello-am.com) or may be requested from the Manager. The latest prices may be viewed at https://www.martello-am.com/funds-martello-global-equity-fund. The Manager reserves the right to close the fund to new investors to manage the fund more effectively.

All investment returns are shown net of transaction costs and should not be deducted again for comparative purposes. Any additional fee charged by a financial services provider to distribute the product to you is not included in the TER and must be disclosed to you separately.

A higher TER does not necessarily imply a poor return, nor does a low TER imply a good return. The current TER cannot be regarded as an indication of future TER's. Transaction Costs are a necessary cost in administering the Fund and can impact returns. They should not be considered in isolation as returns may be impacted by many other factors over time including the accumulation of assets, market returns, the type of fund, the investment decisions of the investment manager and the TER.

The information contained within this document is believed to be correct at the time of release but cannot be guaranteed. Opinions constitute the judgment of the Investment Advisor which are subject to change.

The Martello Global Equity Fund is not sponsored, endorsed, sold, or promoted by Morningstar UK Limited or any of its affiliates (collectively, "Morningstar Entities"). The Morningstar Entities make no representation or warranty, express or implied, to the investors in the Martello Global Equity Fund or any member of the public regarding the advisability of investing in listed equities generally, in the Martello Global Equity Fund specifically, or the ability of the Morningstar Developed Markets Index to track the performance of listed equities. The